SMALL BUSINESS PROFILE

REGULATION • RESEARCH • OUTREACH

COLORADO



596,210 99.5% Small Businesses of Colorado Businesses

1.1 million 48.6%

Small Business Employees of Colorado Employees



51,068 net new jobs



85,809 minority-owned businesses

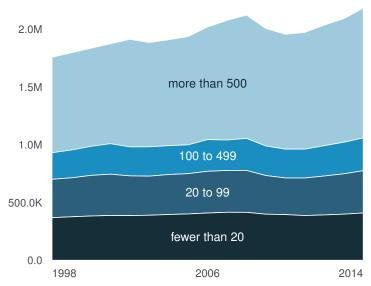


OVERALL COLORADO ECONOMY

- In the second quarter of 2016, Colorado grew at an annual rate of 1.1%, which was slower than the overall US growth rate of 1.2%. Colorado's 2015 growth rate of 3.2% was down from the 2014 rate of 4.6%. (Source: BEA)
- In November 2016, the unemployment rate was 3.2%, down from 3.5% at the close of 2015. This was below the November 2016 national unemployment rate of 4.6%. (Source: CPS)

EMPLOYMENT

Figure 1: Colorado Employment by Business Size (Employees)



- Colorado small businesses employed 1.1 million people, or 48.6% of the private workforce, in 2014. (Source: SUSB)
- Firms with fewer than 100 employees have the largest share of small business employment. See Figure 1 for further details on firms with employees. (Source: SUSB)
- During the year ending November 2016, private-sector employment increased 3.6%. This was above the previous year's increase of 1.2%. (Source: CPS)
- The number of proprietors increased in 2015 by 2.7% relative to the previous year. (Source: BEA)
- Small businesses created 51,068 net jobs in 2014. Among the seven BDS size-classes, firms employing 100 to 249 employees experienced the largest gains, adding 10,912 net jobs. The smallest gains were in firms employing 5 to 9 employees, which added 5,321 net jobs. (Source: BDS)

The Small Business Profiles are produced by the US Small Business Administration's Office of Advocacy. Each report incorporates the most up-to-date government data to present a unique snapshot of small businesses. Small businesses are defined as firms employing fewer than 500 employees. Net small business job change, minority small business ownership, and exporter share statistics are based on the 2014 Business Dynamics Statistics (BDS), 2012 Survey of Business Owners (SBO), and 2014 International Trade Administration (ITA) data, respectively.

INCOME AND FINANCE

- The number of banks reported in the Call Reports between June 2015 and June 2016 declined. (Source: FDIC)
- In 2014, 123,299 loans under \$100,000 (valued at \$1.7 billion) were issued by Colorado lending institutions reporting under the Community Reinvestment Act. (Source: FFIEC)
- The median income for individuals self-employed at their own incorporated businesses was \$48,017 in 2015. For individuals self-employed at their own unincorporated firms, this figure was \$23,286. (Source: ACS)

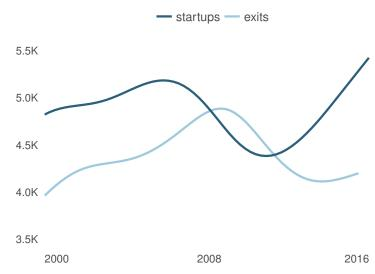
Median income represents earnings from all sources. Unincorporated self-employment income includes unpaid family workers, a very small percent of the unincorporated self-employed.

BUSINESS OWNER DEMOGRAPHICS Figure 2: Colorado Small Business Ownership, 2012 Demographic group **Firms** No. of firms relative to working population African American 12.3K 153.2K 18.6K 108.7K Asian Hawaiian/Pacific Islander 769 4.6K Hispanic 51.1K 705.2K Native American/Alaskan 5.9K 37.8K Some other race 17.1K 166.4K 468.9K Nonveteran 3.6M Veteran 51.6K 405.9K Minority 85.8K 1.1M Nonminority 441.7K 2.9M Female 194.4K 2.0M Male 283.9K 2.0M 5 10 15

Figure 2 displays the number of small firms (SBO) per 100 people 16 years and over (ACS). For example, there are approximately 10 female-owned firms per 100 working age females or $194.4K \div 2.0M \times 100$. ACS and SBO differ in their classifications of individuals reporting more than one race. ACS provides a distinct category for two or more races while SBO tabulates these businesses into more than one group.

BUSINESS TURNOVER

Figure 3: Colorado Quarterly Startups and Exits



- In the second quarter of 2015, 5,228 establishments started up, generating 15,223 new jobs in Colorado. Startups are counted when business establishments hire at least one employee for the first time. (Source: BDM)
- In the same period, 4,675 establishments exited resulting in 15,557 jobs lost. Exits occur when establishments go from having at least one employee to having none, and then remain closed for at least one year. (Source: BDM)
- Figure 3 displays quarterly startups and exits from 2000 to 2016. Each series is smoothed across multiple quarters to highlight long-run trends.

The BLS refers to startups as births and exits as deaths. These terms are distinct from the BLS openings and closings categories. Openings include seasonal re-openings and closings include seasonal shutterings.

INTERNATIONAL TRADE

• A total of 5,810 companies exported goods from Colorado in 2014. Among these, 5,071, or 87.3%, were small firms; they generated 31.9% of Colorado's \$7.7 billion in total known exports. (Source: ITA)

SMALL BUSINESS EMPLOYMENT BY INDUSTRY AND COUNTY

Table 1: Colorado Employment by Industry, 2014

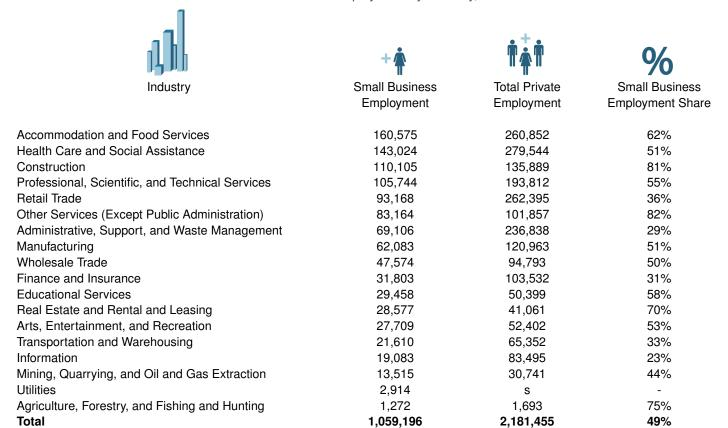
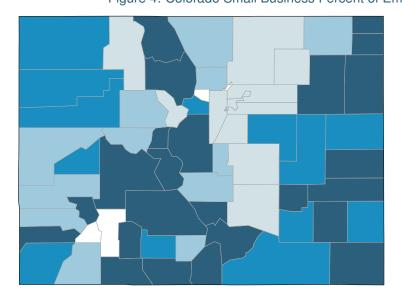
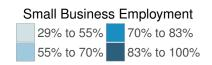


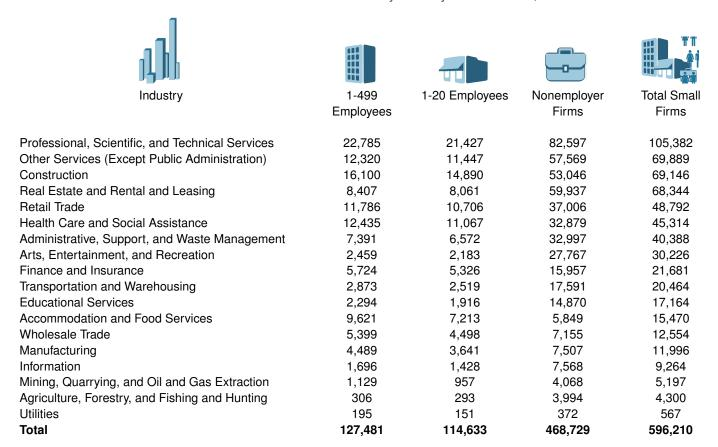
Figure 4: Colorado Small Business Percent of Employment by County





SMALL BUSINESSES BY INDUSTRY

Table 2: Colorado Small Businesses by Industry and Firm Size, 2014



Data for counties shown in white in Figure 4 and values labeled "s" in Tables 1 and 2 were withheld by the Census Bureau because they do not meet publication standards or could disclose information regarding individual businesses. (Source: SUSB, NES)

REFERENCES

The Small Business Profiles, source data, and methodology are available at http://go.usa.gov/x9yxK.

/	ACS	American Community Survey, 5-year estimates, U.S. Census Bureau
E	BEA	Bureau of Economic Analysis
E	3DM	Business Employment Dynamics, BLS
E	BDS	Business Dynamics Statistics, U.S. Census Bureau
E	3LS	Bureau of Labor Statistics, U.S. Department of Labor
(CES	Current Employment Statistics, BLS
(CEW	Census of Employment and Wages, BLS
(CPS	Current Population Survey, BLS
F	-DIC	Federal Deposit Insurance Corporation
F	FFIEC	Federal Financial Institutions Examination Council
	TA	International Trade Administration
1	NES	Nonemployer Statistics, U.S. Census Bureau
9	SBO	Survey of Business Owners, U.S. Census Bureau
	SUSB	Statistics of U.S. Businesses, U.S. Census Bureau

